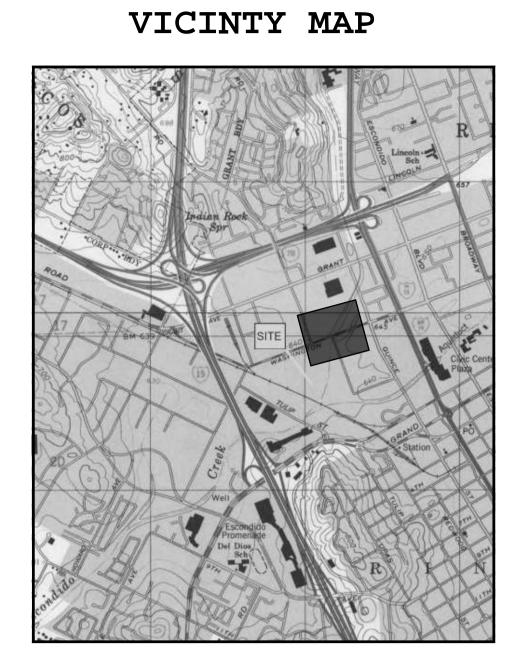


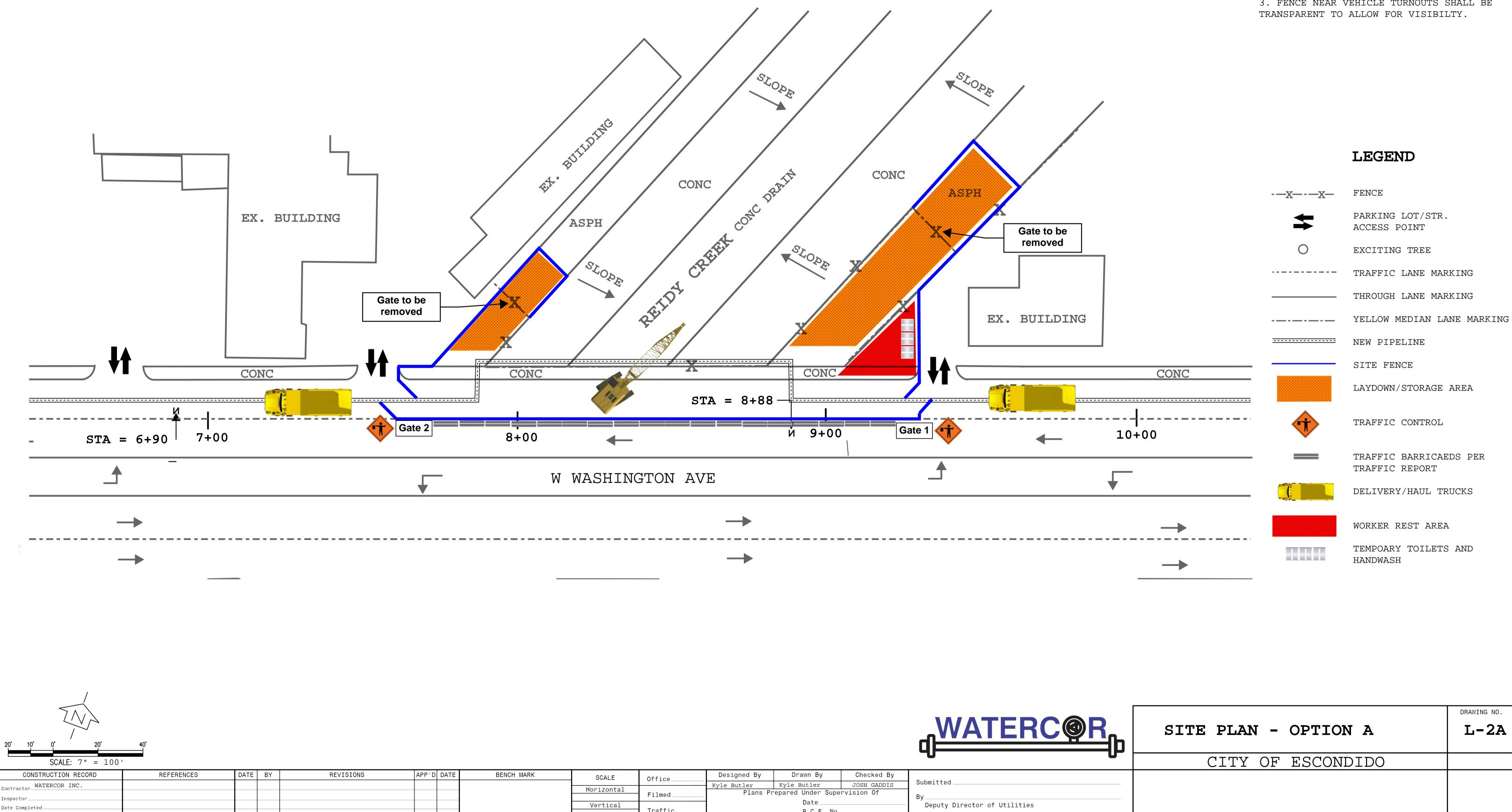
SCALE	Office	Designed By	Drawn By	Checked By	
		NAVID NASIRPOUR	NAVID NASIRPOUR	JOSH GADDIS	Submitted
Horizontal	Filmed	Plans Prepared Under Supervision Of			Bv
Vertical			Date		Deputy Director of Utilities
	Traffic	R.C.E. No			



LEGEND

-—x—x—	FENCE
- — W— - — W—	WATER PIPE
GAS GAS	GASLINE
- <u>- TV</u> - <u>- TV</u>	TV LINE
-0 11 E	OVERHEAD POWER LINE
\$	PARKING LOT/STR. ACCESS POINT
0	EXCITING TREE

DRAWING NO. EXISTING CONDITIONS PLAN L-1 CITY OF ESCONDIDO



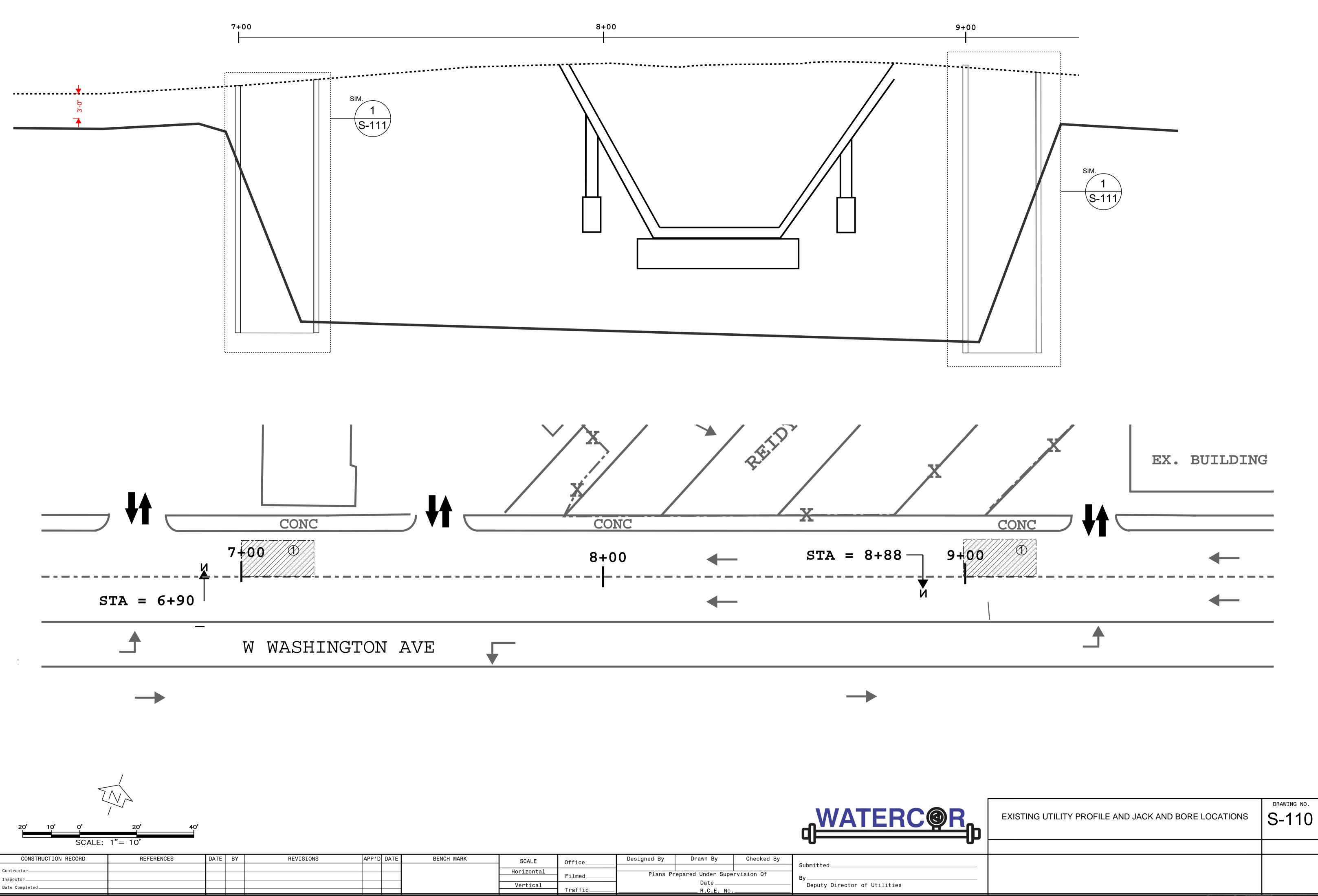
						<mark>WATERC@R</mark> ம	SITE PLAN - OPTION A	DRAWING NO. L-2A
							CITY OF ESCONDIDO	
	SCALE	Office	Designed By	Drawn By	Checked By			
-	Horizontal		Kyle Butler	Kyle Butler	JOSH GADDIS	Submitted		
ŀ		Filmed	Plans Prepared Under Supervision Of		ervision Of	Βγ		
	Vertical	Traffic	-	Date R.C.E. No	•	Deputy Director of Utilities		

NOTES

1. SITE SHALL ABIDE BY THE STORM WATER POLLUTION PREVENTION PLAN (SWPPP. SEE SWPPP PLAN FOR OUTLINED REQUIREMNTS.

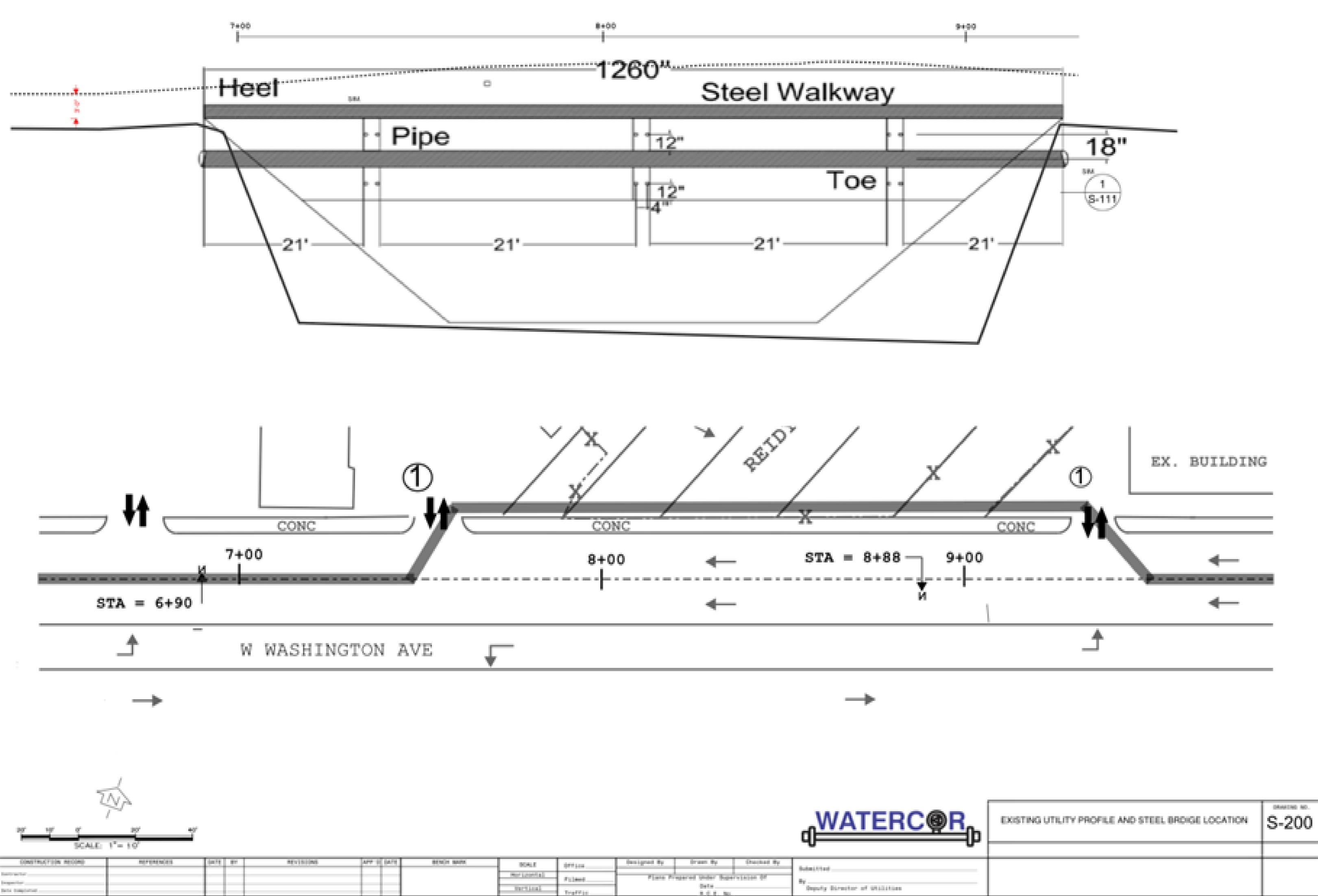
2. DURING BRIDGE INSTALLATION, ADDITIONAL LANE MAY BE REQUIRED. SEE TRAFFIC STUDY FOR ADDITIONAL INFORMATION.

3. FENCE NEAR VEHICLE TURNOUTS SHALL BE



SCALE	Office	Designed By	Drawn By	Checked By	
Horizontal Vertical	Filmed Traffic	Plans Pr	epared Under Supe Date R.C.E. No.		Submitted By Deputy Director of Utilities





 DOALS.	011314	Designed By	Drawn By	One-chail By	Reductivity
Horizonial Filmed		Fints Frepared Under Supervision Of			By
Tertial	Traffic.	5.0.5. No.			Deputy Director of Utilities